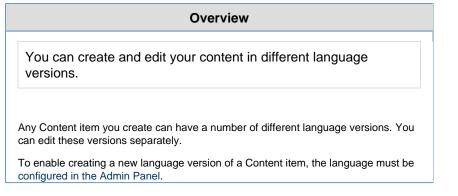

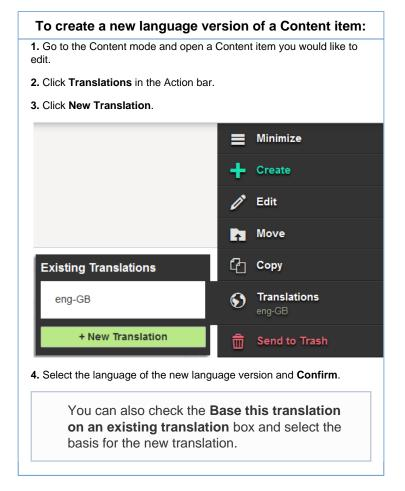
Editing content language versions





Creating new language version of content



Choosing language version to edit

To change the language version you are editing:

1. Go to the Content mode and open a Content item you would like to edit.

2. Click Edit in the Action bar.

3. In the upper right corner of the edit screen click **(change)** next to the code of the current language.

4. Select a previously configured language.